

# Digital Tools and Programming in Modern Classrooms.



# Erasmus+ project 2020-1-PL01-KA229-082139\_1

# The War of the Fortress of ZamoŚć

Start: The Old Town by the Town Hall Finish: The Old Town by the Town Hall Everyone has to visit 12 places and do 12 tasks <u>within one hour.</u> The winner is the pair who first accomplishes the most (preferably all) tasks.

#### Task 1

- Find a "	horse rider". Take a selfie with him and tell his name	. Find his palace.
His name	e is :	

#### Task 2

-Look around. Can you see The Old Academy? How is it called in Latin. Take a photo with front door
Name:

## Task 3

-Find the anchor. What is the name of this anchor and who gave it to Zamość? Take a photo with it.
Name:
Who gave it:

-Sit on a bench for a while and look at Polish girls and boys. Draw a typical polish girl and represent a typical boy in few sentences.

#### Task 4

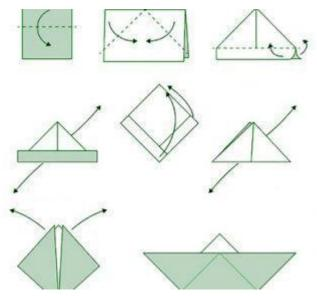
-Free hugs. It is an annual big event in Zamość. People are hugging other people to make them smile. Become a hugger. Make a video of hugging.

#### Task 5

-Find Stefanidesa square. Look for 'Nowa Brama Lubelska', pass it. Go to the amphitheatre. Take a photo on the stage.

## Task 6

Visit the park. Find white stairs, take a piece of paper and make a boat with your partner following the instructions. Take a photo with your handmade boat.



## Task 7

- Find Staszica street on the map. Read a song below and find out the singer of this song. He/she lived on this street. Go there.

Name of this singer: .....

Tyle było dni, do utraty sił, Do utraty tchu, tyle było chwil, Gdy żałujesz tych, z których nie masz nic, Jedno warto znać, jedno tylko wiedz.

## Task 8

-Our region has a traditional bread. It contains onion and poppy seed. Buy it and take a photo while eating it. It is called "cebularz".

## Task 9

Find the oldest chemist's in Zamość. It is called 'Rektorska' and write the date (the century) of its foundation.

..... Century

## Task 10

-Stay on the Great Square (Rynek Wielki). Take a funny photo with the Town Hall. Be ambitious.

## Task 11

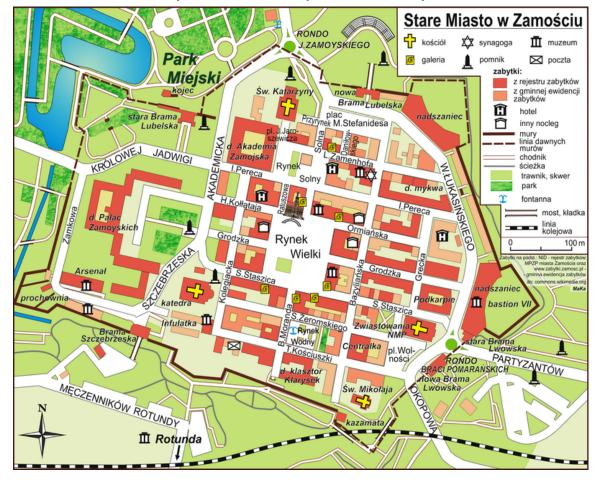
-Go to the Water Square. Run among the fountains, take a photo.

## Task 12

-Redirect yourself to the 'end of the world' (koniec Świata)- bridges. Choose one bridge and take a photo on it.

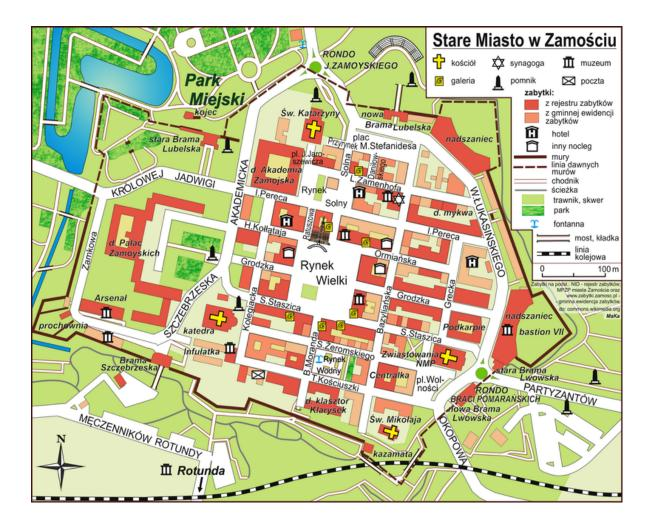
## FINISH:

-Come back to start.



Mark with numbers every station on this map and line the way.

Mark with numbers every station on this map and line the way.





Erasmus+